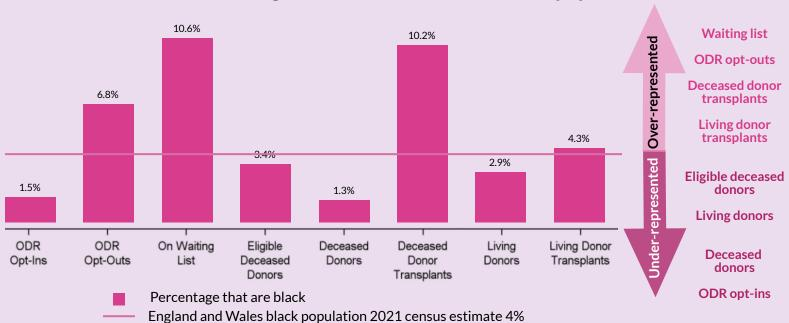
2023/24 ORGAN DONATION AND TRANSPLANTATION

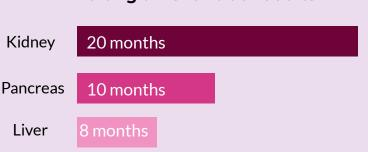
FOR BLACK ETHNIC GROUPS



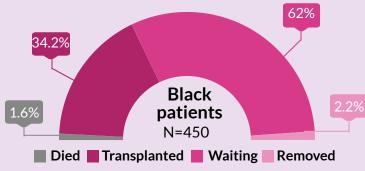
Percentage that are black relative to the population



Average non-urgent transplant waiting time for black adults



Outcome after one year of being listed for transplantation



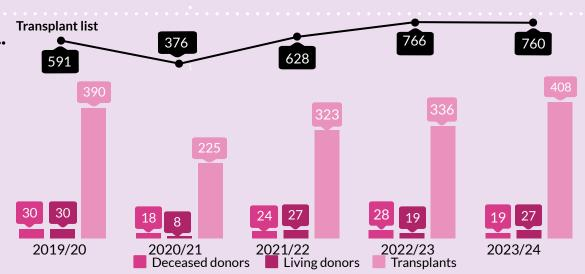
Over the last 5 years...

29% increase in black patients waiting on the list

5% increase in transplants for black patients

10% fall in black living donors

37% decrease in black deceased organ donors



FOR FULL DETAILS: