

Sandwell and West Birmingham Hospitals NHS Trust

Organ Donation and Transplantation 2030: Meeting the Need

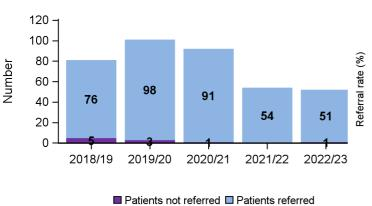
In 2022/23, from 3 consented donors the Trust facilitated 3 actual solid organ donors resulting in 4 patients receiving a life-saving or life-changing transplant. Data obtained from the UK Transplant Registry.

Best quality of care in organ donation

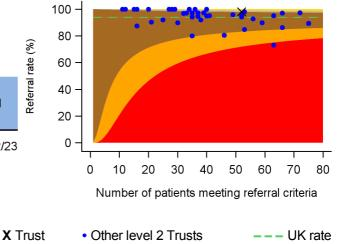
Referral of potential deceased organ donors

Goal: Every patient who meets the referral criteria should be identified and referred to NHS Blood and Transplant's Organ Donation Service

Aim: There should be no purple on the chart



Aim: The Trust (marked with a cross) should fall within Bronze, Silver, or Gold



Gold Silver Bronze Amber

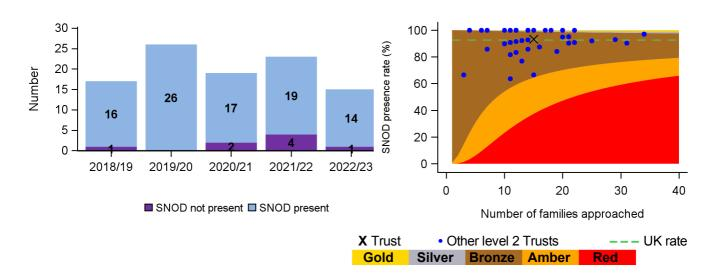
The Trust referred 51 potential organ donors during 2022/23. There was 1 occasion where a potential organ donor was not referred.

When compared with UK performance, the Trust was good (silver) for referral of potential organ donors to NHS Blood and Transplant.



Presence of Specialist Nurse for Organ Donation

Goal: A Specialist Nurse for Organ Donation (SNOD) should be present during every organ donation discussion with families



Aim: There should be no purple on the chart

Aim: The Trust (marked with a cross) should fall within Bronze, Silver, or Gold

A SNOD was present for 14 organ donation discussions with families during 2022/23. There was 1 occasion where a SNOD was not present.

When compared with UK performance, the Trust was average (bronze) for SNOD presence when approaching families to discuss organ donation.

Why it matters

· If suitable patients are not referred, the patient's decision to be an organ donor is not honoured or the family does not get the chance to support organ donation.

• The consent rate in the UK is much higher when a SNOD is present.

• The number of patients receiving a life-saving or life-changing solid organ transplant in the UK is increasing but patients are still dying while waiting.

	Mast Midlandat		
	West Midlands*	UK	
1 April 2022 - 31 March 2023			
Deceased donors	118	1,429	
Transplants from deceased donors	341	3,589	
Deaths on the transplant list	42	441	
As at 31 March 2023			
Active transplant list	701	6,959	
Number of NHS ODR opt-in registrations (% registered)**	2,080,034 (36%)	28,567,574 (44%)	

tered based on population of 5.75 million, based on ONS 2011 census data



Further information

Further information on potential donors after brain death (DBD) and potential donors after circulatory death (DCD) at the Trust are shown below, including a UK comparison. Data obtained from the Potential Donor Audit (PDA).

	0	DBD		DCD		Deceased donors	
	Trust	UK	Trust	UK	Trust	UK	
atients meeting organ donation referral criteria ¹	17		37	5307	52	691	
Referred to Organ Donation Service	17	1965	36	4886	51	648	
Referral rate %	G 100%	99%	В 97%	92%	S 98%	94%	
leurological death tested	11	1556					
esting rate %	B 65%	79%					
ligible donors ²	10	1439	15	3467	25	490	
amily approached	8	1244	7	1691	15	293	
amily approached and SNOD present	8	3 1190	6	1526	14	271	
6 of approaches where SNOD present	G 100%	96%	B 86%	90%	B 93%	939	
onsent ascertained	2	2 846	1	959	3	180	
consent rate %	A 25%	68%	A 14%	57%	R 20%	61	
Expressed opt in	2	476	0	578	2	105	
Expressed opt in %	67%	95%	N/A	84%	67%	89	
Deemed Consent	() 284	1	306	1	59	
Deemed Consent %	0%	63%	33%	52%	17%	579	
Other*	(86	0	74	0	16	
Other* %	N/A	60%	0%	38%	0%	47	
ctual donors (PDA data)	2	2 783	1	636	3	141	
of consented donors that became actual donors	100%	93%	100%	66%	100%	79	
DBD - A patient with suspected neurological death DCD - A patient in whom imminent death is anticipate withdraw treatment has been made and death is antic	· ·	0	assisted ventila	tion, a cli	nical decision to	C	

* Includes patients where nation specific deemed criteria are not met and the patient has not expressed a donation decision in accordance with relevant legislation

Note that a patient that meets both the referral criteria for DBD and DCD organ donation is featured in both the DBD and DCD data but will only be counted once in the deceased donors total

Gold Silver Bronze Amber Red

For further information, including definitions, see the latest Potential Donor Audit report and up to date metrics via our Power BI reports at:

https://www.odt.nhs.uk/statistics-and-reports/potential-donor-audit-report/.