

## **QUOD Statistics**

Oct. 2022

## **QUOD Bioresource Key Figures**



```
Date 1 October 2022
```

**Donors** 6,495

Heart

```
Samples 120,326 in total, including:
```

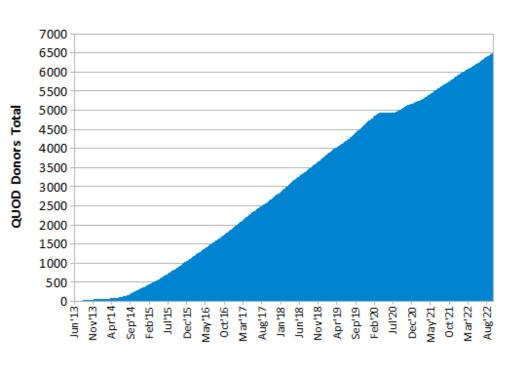
```
Blood 61,098 samples
Urine 14,327 samples
Kidney 16,347 samples (8,484 biopsies)
Liver 8,679 samples (4,366 biopsies)
Ureter 9,514 samples (4,812 biopsies)
Spleen 4,939 samples (4,939 biopsies)

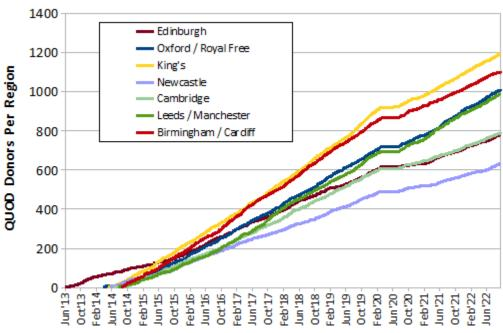
BAL 228 samples
```

5,194 samples (2,612 biopsies)



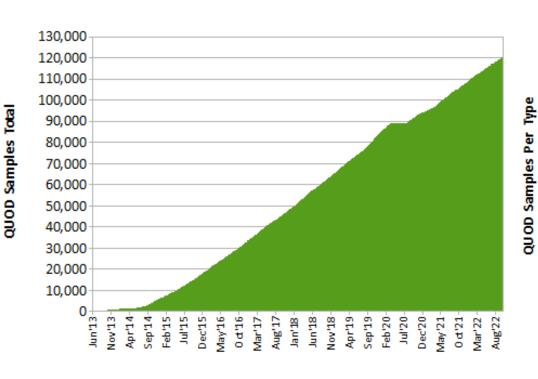


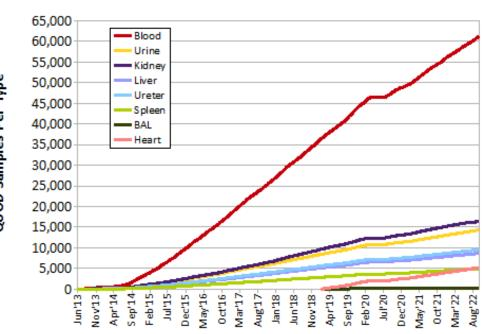








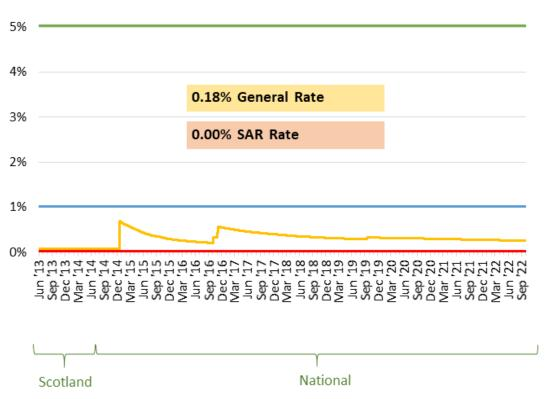




## **QUOD Biopsy and Incident Metrics**



#### Donor liver biopsies of transplanted livers



| Raseline – | Literature |
|------------|------------|

Baseline – QUOD

Liver – General

Liver – SAR

| Year  | Gen | SAR | Tx   |
|-------|-----|-----|------|
|       |     |     |      |
| 2013  | 0   | 0   | 24   |
| 2014  | 1   | 0   | 148  |
| 2015  | 0   | 0   | 320  |
| 2016  | 3   | 0   | 385  |
| 2017  | 0   | 0   | 395  |
| 2018  | 0   | 0   | 418  |
| 2019  | 1   | 0   | 384  |
| 2020  | 0   | 0   | 194  |
| 2021  | 0   | 0   | 302  |
| 2022  | 0   | 0   | 256  |
| Total | 5   | 0   | 2826 |
|       |     |     |      |

#### **General Incidents:**

Clinical incidents – no significant recipient consequences or thought not to be attributable to a QUOD biopsy

## Serious Adverse Reactions:

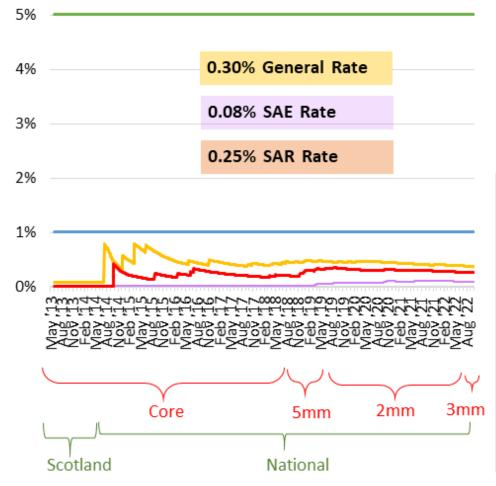
Clinical incidents with recipient consequences – considered as most likely due to a QUOD biopsy

# Incident Rate

## **QUOD Biopsy and Incident Metrics**



#### Donor kidney biopsies of transplanted kidneys



#### Baseline – Literature

Baseline – QUOD

— Kidney – General

— Kidney – SAE

Kidney – SAR

| Year  | Gen | SAE | SAR | Tx   |
|-------|-----|-----|-----|------|
|       |     |     |     |      |
| 2013  | 0   | 0   | 0   | 67   |
| 2014  | 2   | 0   | 1   | 374  |
| 2015  | 3   | 0   | 1   | 719  |
| 2016  | 3   | 0   | 3   | 870  |
| 2017  | 2   | 0   | 0   | 925  |
| 2018  | 7   | 0   | 7   | 1124 |
| 2019  | 3   | 3   | 4   | 1135 |
| 2020  | 1   | 2   | 1   | 535  |
| 2021  | 1   | 1   | 1   | 890  |
| 2022  | 0   | 0   | 0   | 672  |
| Total | 22  | 6   | 18  | 7311 |
|       |     |     |     |      |

#### 2019 Kidney Incidents

#### **General:**

1 x 5mm Punch Biopsy 2 x 2mm Punch Biopsy

#### SAE:

2 x 5mm Punch Biopsy

1 x 2mm Punch Biopsy

#### SAR:

3 x 5mm Punch Biopsy

1 x 2mm Punch Biopsy

#### **2020 Kidney Incidents**

#### General:

1 x 2mm Punch Biopsy

#### SAE:

2 x 2mm Punch Biopsy

#### SAR:

1 x 2mm Punch Biopsy

#### **2021 Kidney Incidents**

#### **General:**

1 x 2mm Punch Biopsy SAE:

#### 1 v 2 ··

1 x 2mm Punch Biopsy

#### SAR:

1 x 2mm Punch Biopsy

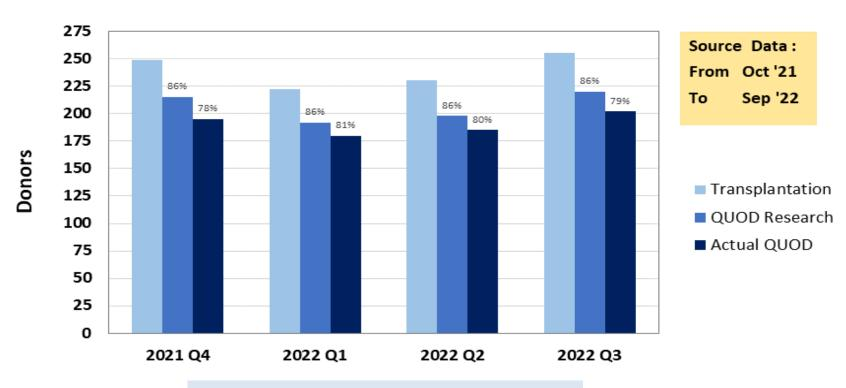
#### **2022 Kidney Incidents**

None





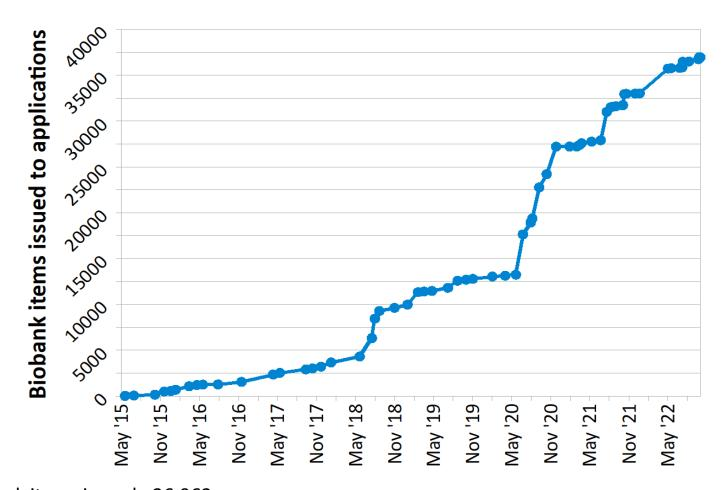
Consent for QUOD Research and Actual QUOD Donors by Quarter



|                                       | 2022 Q3 |
|---------------------------------------|---------|
| Transplantation Consent/Authorisation | 255     |
| Research Consent/Authorisation        | 220     |
| QUOD Donors                           | 202     |

### **QUOD Samples Issued to Research Applications**





Biobank items issued: 36,963

Total number of research project applications: 85

New applications (at preliminary stage): 19

Applications approved by the Steering Committee: 66

- 46 completed by QUOD
- 20 in progress