

## **QUOD Statistics**

April 2022

## **QUOD Bioresource Key Figures**



```
Date 1 April 2022
```

**Donors** 6,101

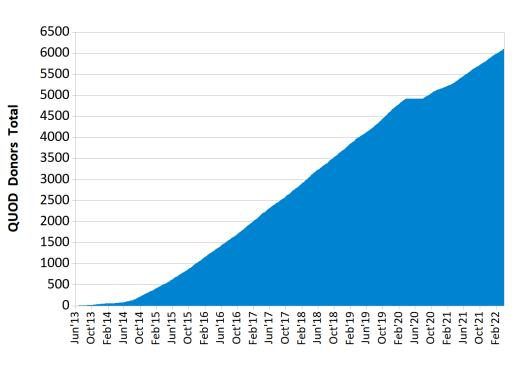
```
Samples 113,137 in total, including:
```

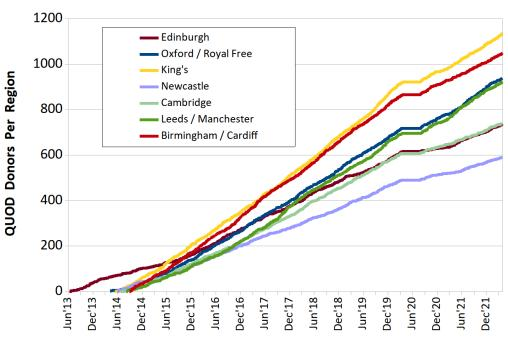
```
Blood 57,697 samples
Urine 13,461 samples
Kidney 15,663 samples (7,946 biopsies)
Liver 8,138 samples (4,090 biopsies)
Ureter 8,951 samples (4,520 biopsies)
Spleen 4,624 samples (4,624 biopsies)

BAL 211 samples
Heart 4,392 samples (2,205 biopsies)
```



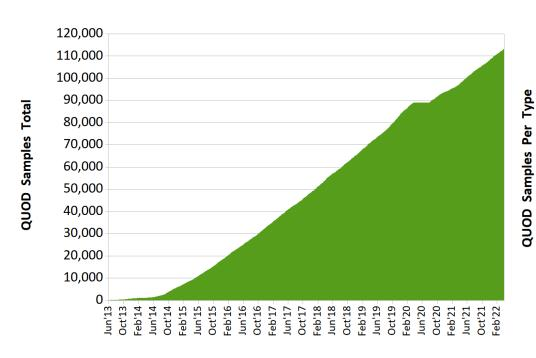


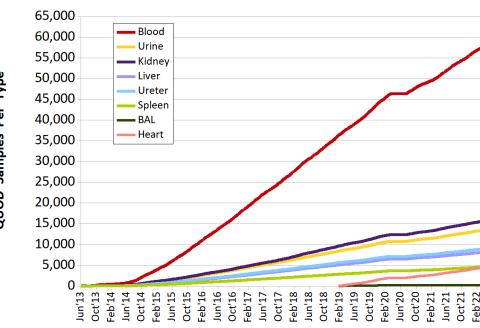








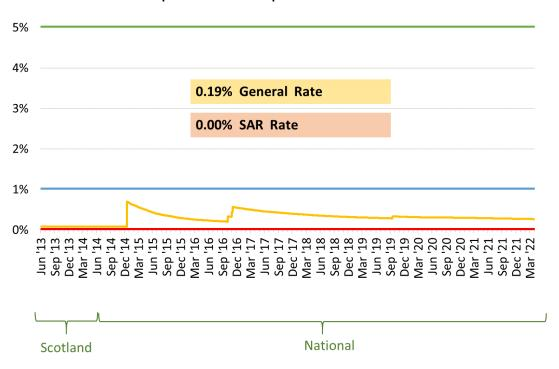




## **QUOD Biopsy and Incident Metrics**



#### Donor liver biopsies of transplanted livers



- Baseline Literature
- Baseline QUOD
- Liver General
- Liver SAR

Year	Gen	SAR	Тх
2013	0	0	24
2014	1	0	148
2015	0	0	320
2016	3	0	385
2017	0	0	395
2018	0	0	418
2019	1	0	384
2020	0	0	194
2021	0	0	302
2022	0	0	77
Total	5	0	2647

#### **General Incidents:**

Clinical incidents –
no significant recipient
consequences or thought
not to be attributable to
a QUOD biopsy

## Serious Adverse Reactions:

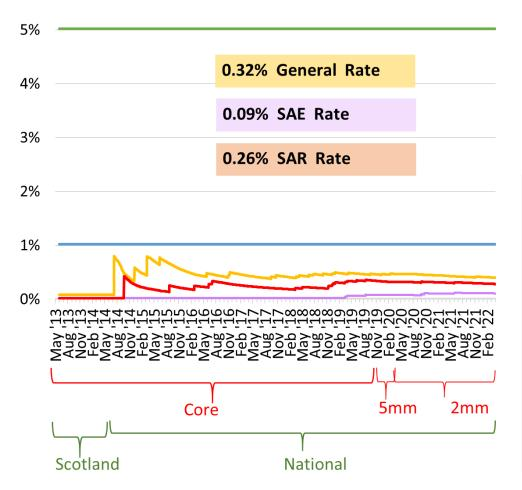
Clinical incidents with recipient consequences – considered as most likely due to a QUOD biopsy

# ncident Rate

## **QUOD Biopsy and Incident Metrics**



#### Donor kidney biopsies of transplanted kidneys



- Baseline Literature
- Baseline QUOD
- Kidney General
- Kidney SAE
- Kidney SAR

Year	Gen	SAE	SAF	R Tx
2013	0	0	0	67
2014	2	0	1	374
2015	3	0	1	719
2016	3	0	3	870
2017	2	0	0	925
2018	7	0	7	1124
2019	3	3	4	1135
2020	1	2	1	535
2021	1	1	1	890
2022	0	0	0	217
Total	22	6	18	6856

#### **2019 Kidney Incidents**

#### **General:**

1 x 5mm Punch Biopsy

2 x 2mm Punch Biopsy

#### SAE:

2 x 5mm Punch Biopsy

1 x 2mm Punch Biopsy

#### SAR:

3 x 5mm Punch Biopsy

1 x 2mm Punch Biopsy

#### **2020 Kidney Incidents**

#### **General:**

1 x 2mm Punch Biopsy

#### SAE:

2 x 2mm Punch Biopsy

#### SAR:

1 x 2mm Punch Biopsy

#### **2021 Kidney Incidents**

#### **General:**

1 x 2mm Punch Biopsy

#### SAE:

1 x 2mm Punch Biopsy

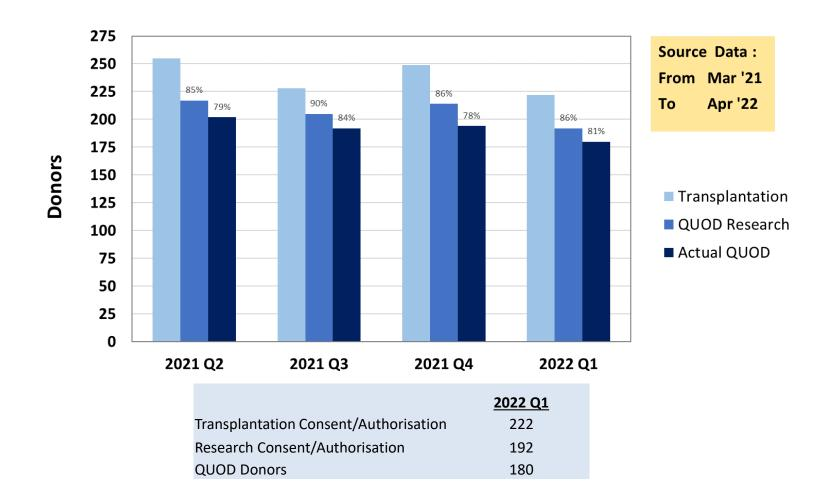
#### **SAR:**

1 x 2mm Punch Biopsy



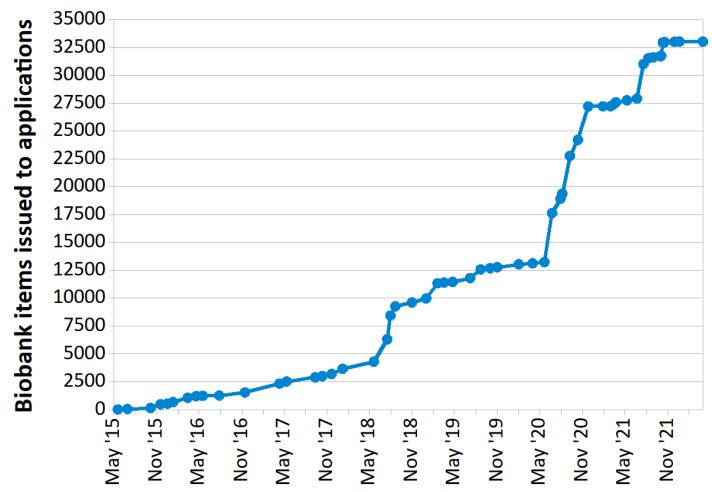


Consent for QUOD Research and Actual QUOD Donors by Quarter



### **QUOD Samples Issued to Research Applications**





Biobank items issued: 33,021

Total number of research project applications: 75

New applications (at preliminary stage): 17

Applications approved by the Steering Committee: 58

- 39 completed by QUOD
- 19 in progress