

## **QUOD Statistics**

July 2022

## **QUOD Bioresource Key Figures**



```
Date 1 July 2022
```

**Donors** 6,291

```
Samples 116,759 in total, including:
```

```
Blood 59,336 samples
Urine 13,880 samples
Kidney 16,088 samples (8,223 biopsies)
Liver 8,407 samples (4,228 biopsies)
Ureter 9,245 samples (4,671 biopsies)
Spleen 4,783 samples (4,783 biopsies)

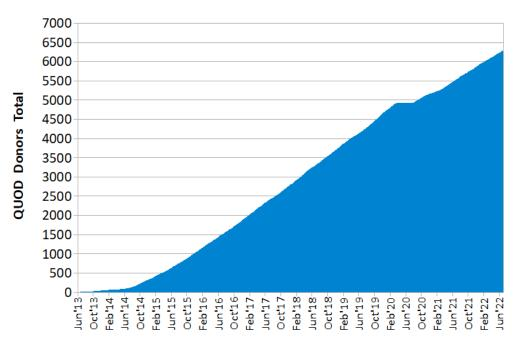
BAL 217 samples
```

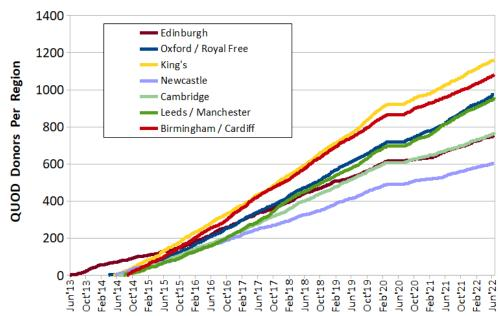
100 mt 4 902 comples (2 414

Heart 4,803 samples (2,414 biopsies)



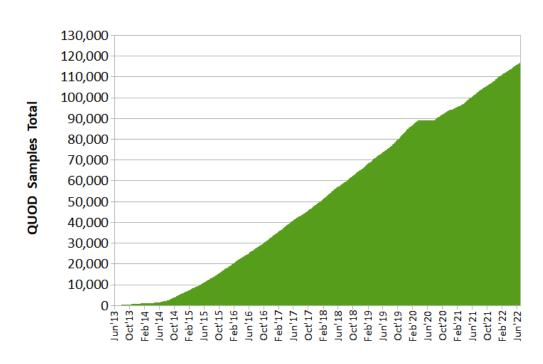


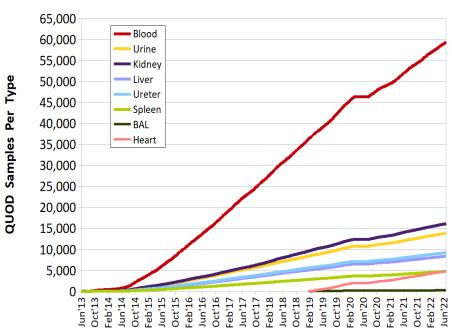








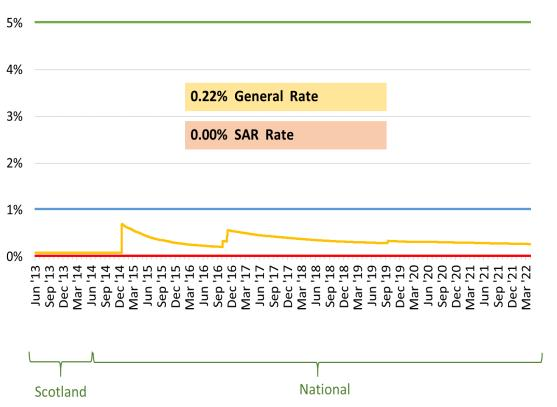




## **QUOD Biopsy and Incident Metrics**



#### Donor liver biopsies of transplanted livers



- Baseline Literature
- Baseline QUOD
- Liver General
- Liver SAR

Year	Gen	SAR	Тх
2013	0	0	24
2014	1	0	148
2015	0	0	320
2016	3	0	385
2017	0	0	395
2018	0	0	418
2019	1	0	384
2020	0	0	194
2021	0	0	302
2022	1	0	173
Total	6	0	2743

#### **General Incidents:**

Clinical incidents – no significant recipient consequences or thought not to be attributable to a QUOD biopsy

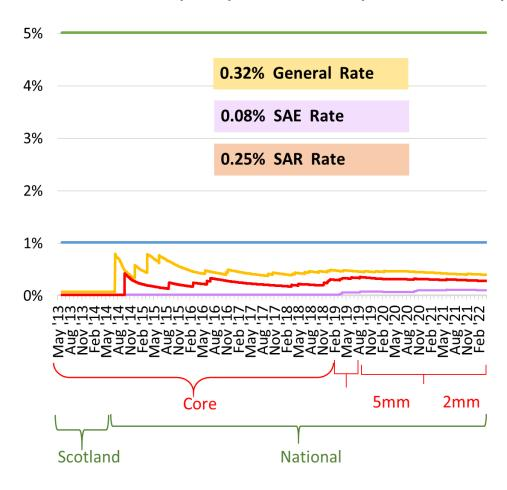
## Serious Adverse Reactions:

Clinical incidents with recipient consequences – considered as most likely due to a QUOD biopsy

## **QUOD Biopsy and Incident Metrics**



#### Donor kidney biopsies of transplanted kidneys



- Baseline Literature
- Baseline QUOD
- Kidney General
- Kidney SAE
- Kidney SAR

Year	Gen	SAE	SAF	R Tx
2013	0	0	0	67
2014	2	0	1	374
2015	3	0	1	719
2016	3	0	3	870
2017	2	0	0	925
2018	7	0	7	1124
2019	3	3	4	1135
2020	1	2	1	535
2021	1	1	1	890
2022	1	0	0	456
Total	23	6	18	7095

#### **2019 Kidney Incidents**

#### **General:**

1 x 5mm Punch Biopsy

2 x 2mm Punch Biopsy

#### SAE:

2 x 5mm Punch Biopsy

1 x 2mm Punch Biopsy

#### SAR:

3 x 5mm Punch Biopsy

1 x 2mm Punch Biopsy

#### **2020 Kidney Incidents**

#### **General:**

1 x 2mm Punch Biopsy

#### SAE:

2 x 2mm Punch Biopsy

#### **SAR:**

1 x 2mm Punch Biopsy

#### **2021 Kidney Incidents**

#### **General:**

1 x 2mm Punch Biopsy

#### SAE:

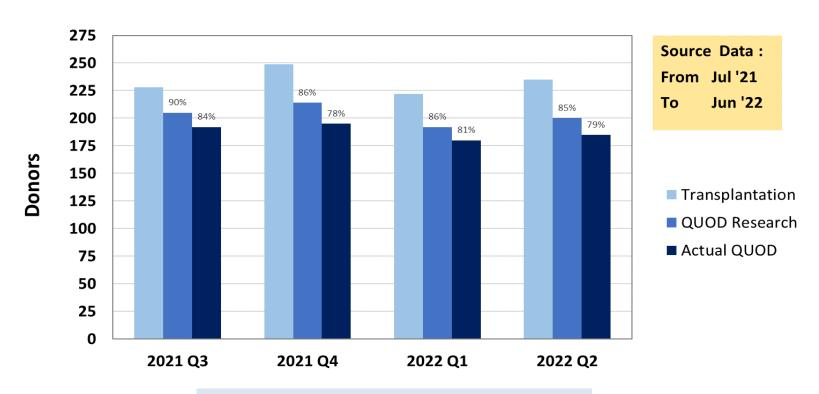
1 x 2mm Punch Biopsy

#### **SAR:**

1 x 2mm Punch Biopsy

# Consent for QUOD Research and Actual QUOD Donors — by Quarter

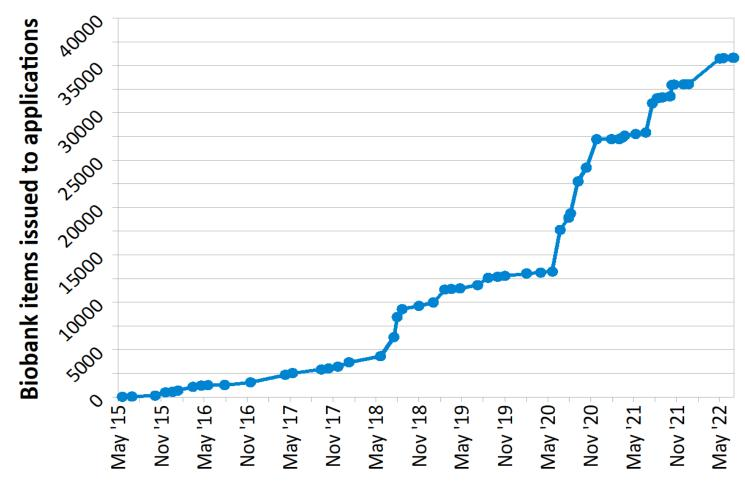




	<u>2022 Q2</u>
Transplantation Consent/Authorisation	235
Research Consent/Authorisation	200
QUOD Donors	185

### **QUOD Samples Issued to Research Applications**





Biobank items issued: 35,800

Total number of research project applications: 78

New applications (at preliminary stage): 17

Applications approved by the Steering Committee: 61

- 39 completed by QUOD
- 22 in progress