NHS BLOOD AND TRANSPLANT CARDIOTHORACIC ADVISORY GROUP

CARDIOTHORACIC TRANSPLANT ACTIVITY UPDATE

HEART

- Adult only (age>=16)
- Includes multi-organ but excludes heart-lung

Figure 1 Adult heart transplants by centre and quarter, last 3 years up to 30 June 2021

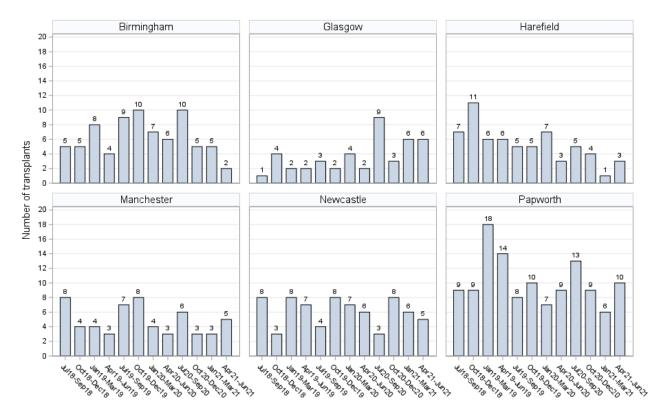


Table 1 Adult heart transplants, last 2 year comparison

Centre	2019/2020	2020/2021	% change
Birmingham	30	26	-13.3%
Glasgow	11	20	81.8%
Harefield	23	13	-43.5%
Manchester	22	15	-31.8%
Newcastle	26	23	-11.5%
Papworth	39	37	-5.1%
Total	151	134	-11.3%

Birmingham Glasgow Harefield 140 120 100 80 65 63 60 40 Number on waiting list 20 0 Manchester Newcastle Papworth 140 120 100 93 93 91 78 79 78 80 82 60 40 20 T STOCKOO JAMA ZOZA T STOCKOO JAMA SOS 30 Mar 2027 SOCRAOTS. 310 COOTS T SOCHLOOD 310ecoors OIADTO DERROO Scendoro. SIMA DOO BURNDA DJUN DOL 310ec2018 OIADTO 310econs

ASERZO18

SOURTONO TO DS en 2019

STANDER OF THE STANDARD SOUNDON .

Figure 2 Adult patients on the heart transplant list at the end of each quarter, by centre

Figure 3 Number on heart waiting list in the UK by centre and urgency, as at 19 August 2021 (adult and paediatric)

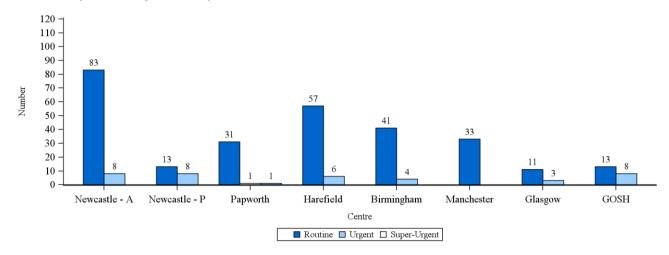
370 074 3016 305 3076 3076 3076 076

SOUR OF STREET

31Decoors

DS RADIO

STAND SOSO Solundo



LUNG

- Adult only (age>=16)
- Includes heart-lung and other multi-organ transplants

Figure 4 Adult lung transplants by centre and quarter, last 3 years up to 30 June 2021

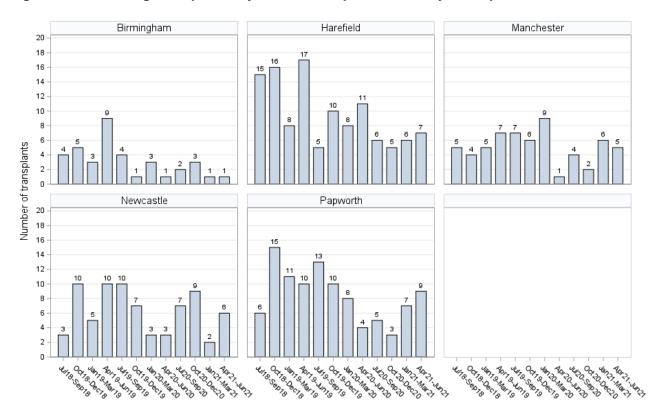


Table 2 Adult lung transplants, last 2 year comparison

Centre	2019/2020	2020/2021	% change
Birmingham	17	7	-58.8%
Harefield	40	28	-30.0%
Manchester	29	13	-55.2%
Newcastle	30	21	-30.0%
Papworth	41	19	-53.7%
Total	157	88	-43.9%

Birmingham Harefield Manchester 56 58

Figure 5 Adult patients on the lung transplant list at the end of each quarter, by centre

