

University Hospitals of Morecambe Bay NHS Foundation Trust

Taking Organ Transplantation to 2020, 1 April 2019 - 31 March 2020

In 2019/20, from 6 consented donors the Trust facilitated 3 actual solid organ donors resulting in 6 patients receiving a life-saving or life-changing transplant. Data obtained from the UK Transplant Registry.

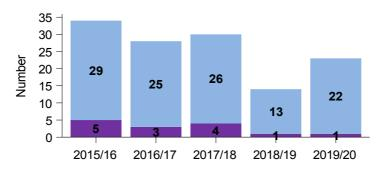
In addition to the 3 proceeding donors there were 3 consented donors that did not proceed.

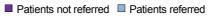
Best quality of care in organ donation, 1 April 2019 - 29 February 2020*

Referral of potential deceased organ donors

Goal: Every patient who meets the referral criteria should be identified and referred to NHS Blood and Transplant's Organ Donation Service

Aim: There should be no purple on the chart





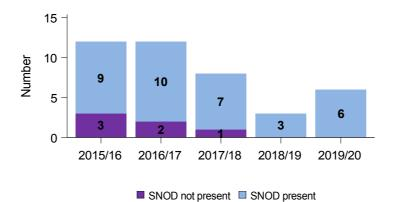
The Trust referred 22 potential organ donors during 2019/20. There was 1 occasion where a potential organ donor was not referred.



Presence of Specialist Nurse for Organ Donation

Goal: A Specialist Nurse for Organ Donation (SNOD) should be present during every organ donation discussion with families

Aim: There should be no purple on the chart



A SNOD was present for 6 organ donation discussions with families during 2019/20. There were no occasions where a SNOD was not present.

Why it matters

• If suitable patients are not referred, the patient's decision to be an organ donor is not honoured or the family does not get the chance to support organ donation.

• The consent rate in the UK is much higher when a SNOD is present.

• The number of patients receiving a life-saving or life-changing solid organ transplant in the UK is increasing but patients are still dying while waiting.

Regional donors, transplants, waiting list, and NHS Organ Donor Register (ODR) data				
	North West*	UK		
1 April 2019 - 31 March 2020				
Deceased donors	170	1,582		
Transplants from deceased donors	341	3,749		
Deaths on the transplant list	75	394		
As at 29 February 2020				
Active transplant list	695	6,138		
Number of NHS ODR opt-in registrations (% registered)**	2,659,024 (37%)	25,980,113 (40%)		
*Regions have been defined as per former Strategic Health Authoritie ** % registered based on population of 7.17 million, based on ONS 2				



Further information

Further information on potential donors after brain death (DBD) and potential donors after circulatory death (DCD) at the Trust are shown below, including a UK comparison. Data obtained from the Potential Donor Audit (PDA).

	CD	Decease	ed donors
Trust	UK	Trust	UK
22	5676	23	7324
21	5235	22	6876
	92%		94%
10	3985	11	5527
5	1712	6	3080
5	1528	6	2843
	89%		92%
4	1099	5	2082
	64%		68%
1	598	2	1475
	54%		71%
			sion to
to	o solid or	o solid organ donatic	ssisted ventilation, a clinical deci o solid organ donation raindications to solid organ dona

For further information, including definitions, see the latest Potential Donor Audit report at www.odt.nhs.uk/statistics-and-reports/potential-donor-audit/

*Quality of care data relating to organ donation has been restricted to exclude the period most significantly impacted by the COVID-19 pandemic. Data presented include activity from 1 April 2019 to 29 February 2020.