

# **Countess Of Chester Hospital NHS Foundation Trust**

## Taking Organ Transplantation to 2020, 1 April 2019 - 31 March 2020

In 2019/20, from 11 consented donors the Trust facilitated 5 actual solid organ donors resulting in 12 patients receiving a life-saving or life-changing transplant. Data obtained from the UK Transplant Registry.

In addition to the 5 proceeding donors there were 6 consented donors that did not proceed.

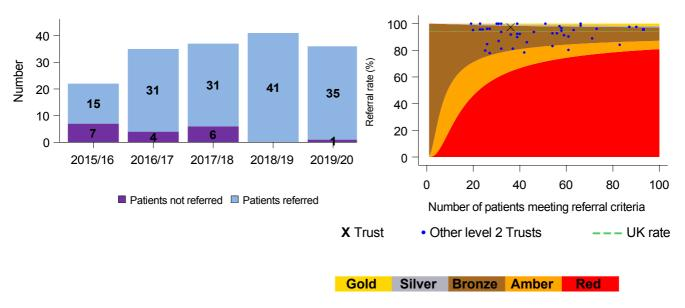
#### Best quality of care in organ donation, 1 April 2019 - 29 February 2020\*

#### Referral of potential deceased organ donors

Goal: Every patient who meets the referral criteria should be identified and referred to NHS Blood and Transplant's Organ Donation Service

Aim: There should be no purple on the chart

Aim: The Trust (marked with a cross) should fall within Bronze, Silver, or Gold



The Trust referred 35 potential organ donors during 2019/20. There was 1 occasion where a potential organ donor was not referred.

When compared with UK performance, the Trust was average (bronze) for referral of potential organ donors to NHS Blood and Transplant.

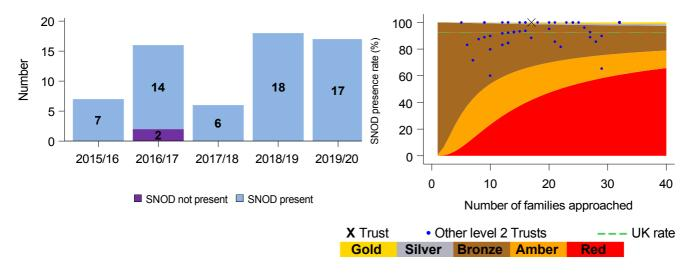


### **Presence of Specialist Nurse for Organ Donation**

Goal: A Specialist Nurse for Organ Donation (SNOD) should be present during every organ donation discussion with families

Aim: There should be no purple on the chart

Aim: The Trust (marked with a cross) should fall within Bronze, Silver, or Gold



A SNOD was present for 17 organ donation discussions with families during 2019/20. There were no occasions where a SNOD was not present.

When compared with UK performance, the Trust was exceptional (gold) for SNOD presence when approaching families to discuss organ donation.

# Why it matters

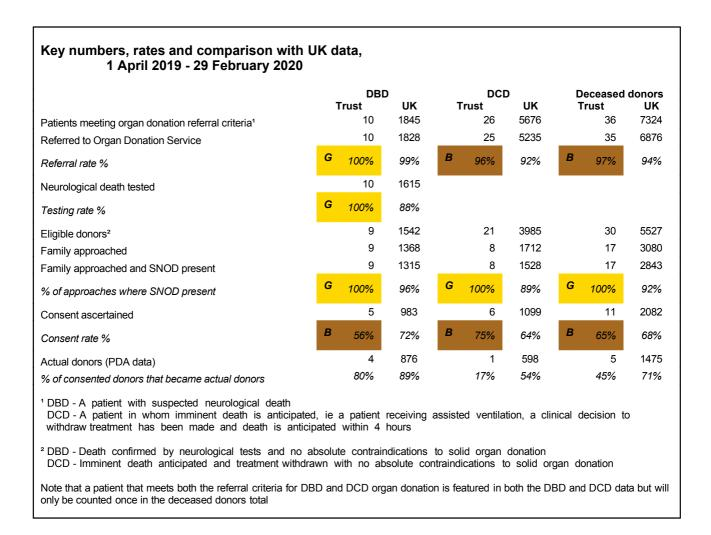
- If suitable patients are not referred, the patient's decision to be an organ donor is not honoured or the family does not get the chance to support organ donation.
- The consent rate in the UK is much higher when a SNOD is present.
- The number of patients receiving a life-saving or life-changing solid organ transplant in the UK is increasing but patients are still dying while waiting.

Regional donors, transplants, waiting list, and NHS Organ Donor Register (ODR) data		
	North West*	UK
1 April 2019 - 31 March 2020		
Deceased donors	170	1,582
Transplants from deceased donors	341	3,749
Deaths on the transplant list	75	394
As at 29 February 2020		
Active transplant list	695	6,138
Number of NHS ODR opt-in registrations (% registered)**	2,659,024 (37%)	25,980,113 (40%)
*Regions have been defined as per former Strategic Health Authoritie ** % registered based on population of 7.17 million, based on ONS 2		



#### Further information

Further information on potential donors after brain death (DBD) and potential donors after circulatory death (DCD) at the Trust are shown below, including a UK comparison. Data obtained from the Potential Donor Audit (PDA).



Gold Silver Bronze Amber Red

For further information, including definitions, see the latest Potential Donor Audit report at www.odt.nhs.uk/statistics-and-reports/potential-donor-audit/

\*Quality of care data relating to organ donation has been restricted to exclude the period most significantly impacted by the COVID-19 pandemic. Data presented include activity from 1 April 2019 to 29 February 2020.