

Wirral University Teaching Hospital NHS Foundation Trust

Taking Organ Transplantation to 2020

In 2018/19, from 10 consented donors the Trust facilitated 7 actual solid organ donors resulting in 13 patients receiving a life-saving or life-changing transplant. Data obtained from the UK Transplant Registry.

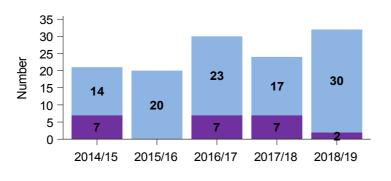
In addition to the 7 proceeding donors there were 3 consented donors that did not proceed.

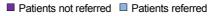
Best quality of care in organ donation

Referral of potential deceased organ donors

Goal: Every patient who meets the referral criteria should be identified and referred to NHS Blood and Transplant's Organ Donation Service

Aim: There should be no purple on the chart





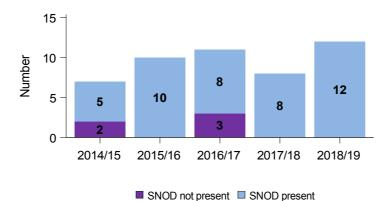
The Trust referred 30 potential organ donors during 2018/19. There were 2 occasions where potential organ donors were not referred.



Presence of Specialist Nurse for Organ Donation

Goal: A Specialist Nurse for Organ Donation (SNOD) should be present during every organ donation discussion with families

Aim: There should be no purple on the chart



A SNOD was present for 12 organ donation discussions with families during 2018/19. There were no occasions where a SNOD was not present.

Why it matters

• If suitable patients are not referred, the patient's decision to be an organ donor is not honoured or the family does not get the chance to support organ donation.

• The consent rate in the UK is much higher when a SNOD is present.

• The number of patients receiving a life-saving or life-changing solid organ transplant in the UK is increasing but patients are still dying while waiting.

Regional donors, transplants, waiting list, and NHS Organ Donor Register (ODR) data						
	North West*					
1 April 2018 - 31 March 2019						
Deceased donors	176	1,600				
Transplants from deceased donors	371	3,943				
Deaths on the transplant list	57	403				
As at 31 March 2019						
Active transplant list	603	6,083				
Number of NHS ODR opt-in registrations (% registered)**	2,698,935 (38%)	26,496,220 (41%)				
*Regions have been defined as per former Strategic Health Authoritie ** % registered based on population of 7.17 million, based on ONS 2						



Further information

Г

Further information on potential donors after brain death (DBD) and potential donors after circulatory death (DCD) at the Trust are shown below, including a UK comparison. Data obtained from the Potential Donor Audit (PDA).

	DBD		DCD		Deceased donors	
	Trust	UK	Trust	UK	Trust	UK
Patients meeting organ donation referral criteria ¹	12	2004	21	5974	32	7728
Referred to Organ Donation Service	12	1982	19	5539	30	7287
Referral rate %		99%		93%		94%
Neurological death tested	11	1715				
Testing rate %		86%				
Eligible donors ²	11	1635	12	4180	23	5815
Family approached	9	1493	3	1752	12	3245
Family approached and SNOD present	9	1423	3	1527	12	2950
% of approaches where SNOD present		95%		87%		91%
Consent ascertained	7	1082	3	1099	10	2181
Consent rate %		72%		63%		67%
Actual donors (PDA data)	7	970	0	612	7	1582
% of consented donors that became actual donors		90%		56%		73%
¹ DBD - A patient with suspected neurological death DCD - A patient in whom imminent death is anticipat withdraw treatment has been made and death is anti- ² DBD - Death confirmed by neurological tests and no DCD - Imminent death anticipated and treatment withd	cipated within absolute contr	4 hours	to solid or	gan donatio	n	

For further information, including definitions, see the latest Potential Donor Audit report at www.odt.nhs.uk/statistics-and-reports/potential-donor-audit/

but will only be counted once in the deceased donors total