

QUOD Statistics

March 2018



QUOD Bioresource Key Figures

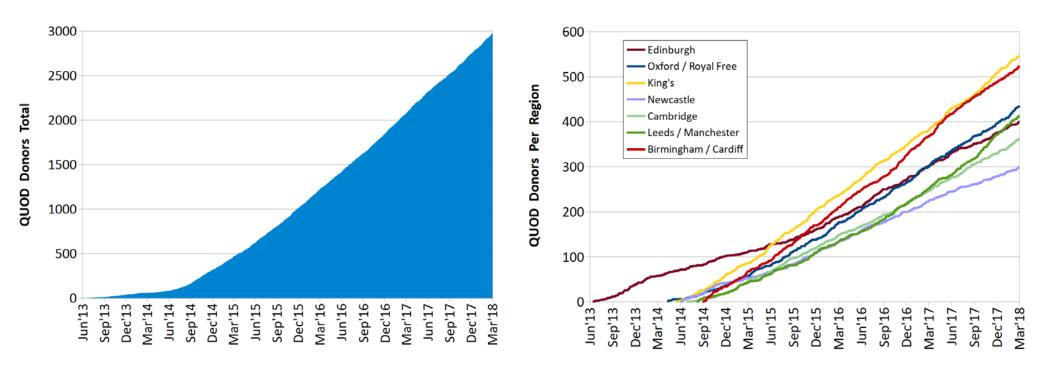
- Date 1 March 2018
- **Donors** 2, 979
- Samples 52,406 in total, including:

Bl ood	28, 116	samples		
Uri ne	6, 517	samples		
Ki dney	7, 255	samples	(3, 662	bi opsi es)
Li ver	3, 972	samples	(1, 995	bi opsi es)
Ureter	4, 341	samples	(2, 188	bi opsi es)
Spl een	2, 205	samples	(2, 205	bi opsi es)

Units 313,691 biobank items

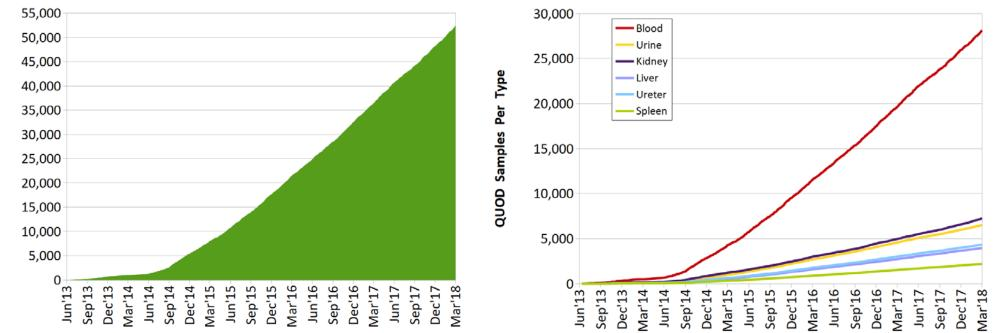


QUOD Donors In Total and Per Region





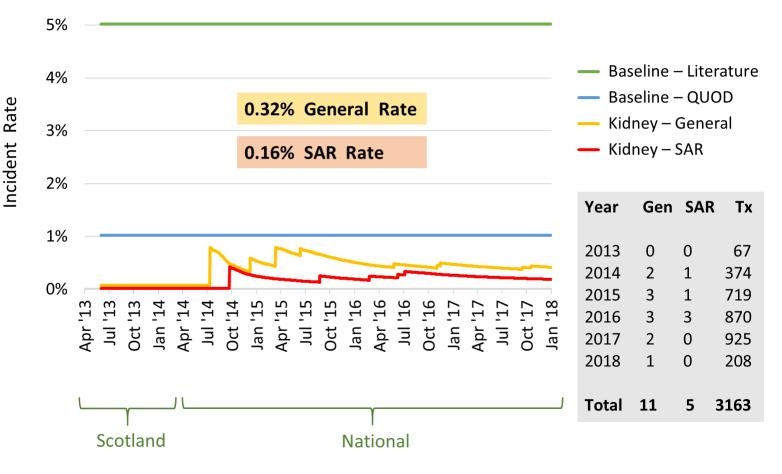
QUOD Samples In Total and Per Type



QUOD Biopsy and Incident Metrics



Donor kidney biopsies of transplanted kidneys



General Incidents:

Clinical incidents – no significant recipient consequences or thought not to be attributable to a QUOD biopsy

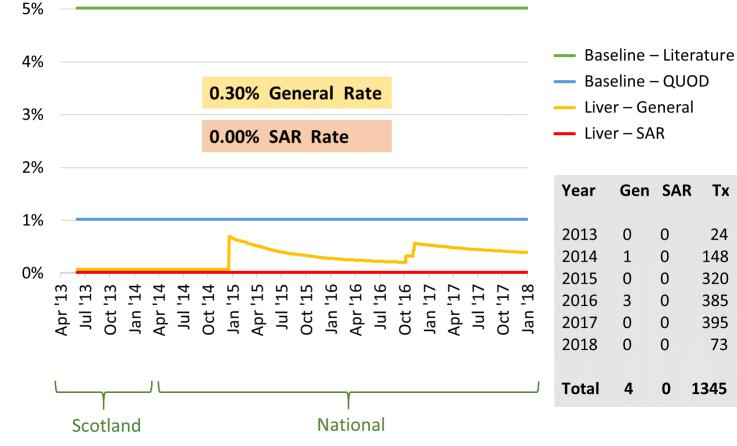
Serious Adverse Reactions:

Clinical incidents with recipient consequences – considered as most likely due to a QUOD biopsy

QUOD Biopsy and Incident Metrics



Donor liver biopsies of transplanted livers



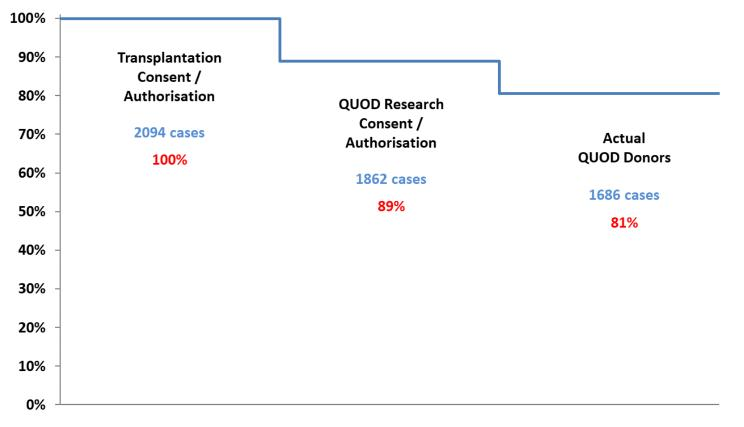
General Incidents:

Clinical incidents – no significant recipient consequences or thought not to be attributable to a QUOD biopsy

Serious Adverse Reactions:

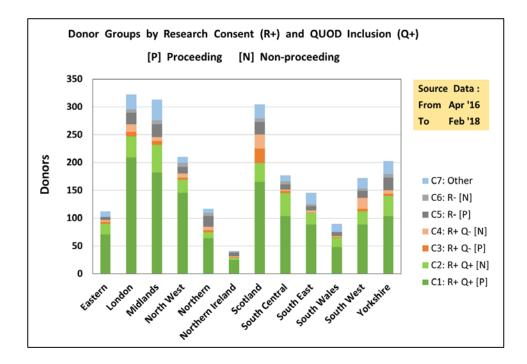
Clinical incidents with recipient consequences – considered as most likely due to a QUOD biopsy

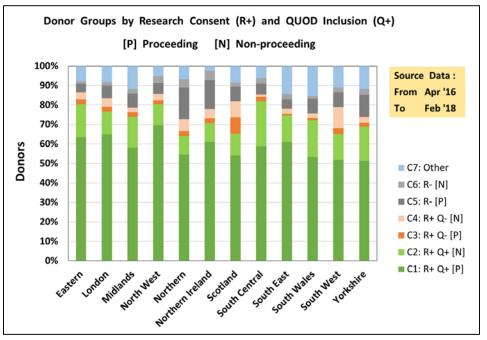
Consent for QUOD Research and Actual QUOD Donors — Step Chart





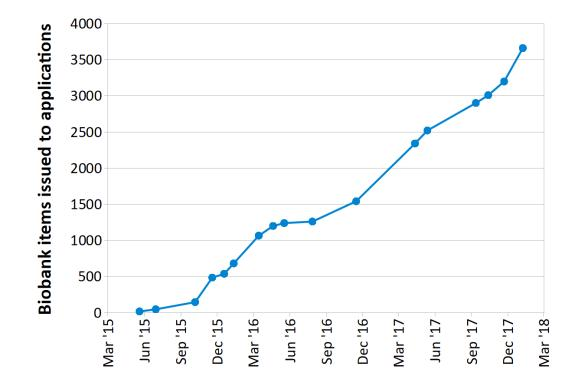
Consent for QUOD Research and Actual QUOD Donors — Per SNOD Team





QUOD Samples Issued to Applications





- Total number of research project applications: 30
- New applications (currently at preliminary stage): 4
- Applications approved by the Steering Committee: 26
- Among the approved applications, 10 were fulfilled by QUOD and 16 are currently active