

South West Organ Donation Services Team

Taking Organ Transplantation to 2020

In 2017/18, from 157 consented donors the South West Organ Donation Services Team facilitated 107 actual solid organ donors resulting in 283 patients receiving a life-saving or life-changing transplant.

In addition to the 107 proceeding donors there were 50 additional consented donors that did not proceed.

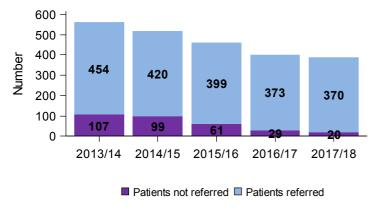
Best quality of care in organ donation

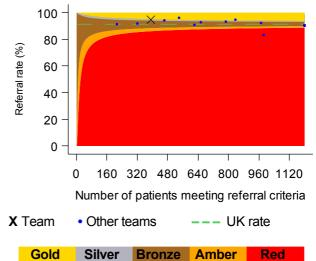
Referral of potential deceased organ donors

Goal: Every patient who meets the referral criteria should be identified and referred to NHS Blood and Transplant's Organ Donation Service

Aim: There should be no purple on the chart







370 potential organ donors were referred to the team during 2017/18. There were 20 occasions where potential organ donors were not referred.

When compared with UK performance, the performance within the Trusts in the team was good (silver) for referral of potential organ donors to NHS Blood and Transplant.

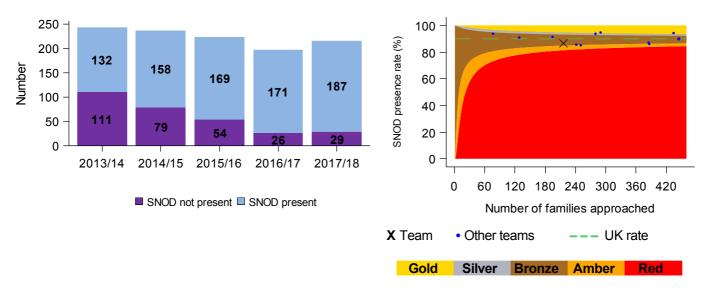


Presence of Specialist Nurse for Organ Donation

Goal: A Specialist Nurse for Organ Donation (SNOD) should be present during every organ donation discussion with families

Aim: There should be no purple on the chart

Aim: The team (marked with a cross) should fall within Bronze, Silver, or Gold



A SNOD was present for 187 organ donation discussions with families during 2017/18. There were 29 occasions where a SNOD was not present.

When compared with UK performance, the performance within the Trusts in the team was average (bronze) for SNOD presence when approaching families to discuss organ donation.



Further information

Further information on potential donors after brain death (DBD) and potential donors after circulatory death (DCD) within the region are shown below, including a UK comparison.

	DBD South			DCD South			Deceased donors		
	_	Vest	UK	_	/est	UK	_	Vest	UK
Patients meeting organ donation referral criteria1		113	1954		286	6281		390	7978
Referred to Organ Donation Service		113	1929	_	266	5615		370	7302
Referral rate %	G	100%	99%	S	93%	89%	S	95%	92%
Neurological death tested		102	1676						
Testing rate %	В	90%	86%						
Eligible donors ²		100	1582		233	4456		333	603
amily approached		94	1471		122	1858		216	332
Family approached and SNOD present		86	1394		101	1591		187	298
% of approaches where SNOD present	В	91%	95%	В	83%	86%	В	87%	90%
Consent ascertained		74	1066		70	1115		144	218
Consent rate %	В	79%	72%	В	57%	60%	В	67%	66%
Actual donors (PDA data)		64	955		43	613		107	156
% of consented donors that became actual donors		86%	90%		61%	55%		74%	72%
DBD - A patient with suspected neurological death DCD - A patient in whom imminent death is anticipate withdraw treatment has been made and death is antic	,			ig ass	isted ven	tilation, a	clinica	al decisio	n to

Gold Silver Bronze Amber Red

For further information, including definitions, see the latest Potential Donor Audit report at www.odt.nhs.uk/statistics-and-reports/potential-donor-audit/