

North West Organ Donation Services Team

Taking Organ Transplantation to 2020

In 2017/18, from 314 consented donors the North West Organ Donation Services Team facilitated 227 actual solid organ donors resulting in 564 patients receiving a life-saving or life-changing transplant.

In addition to the 227 proceeding donors there were 87 additional consented donors that did not proceed.

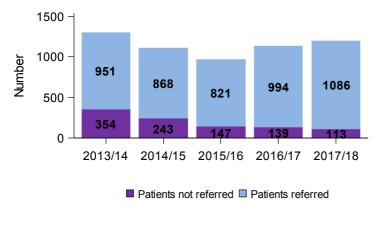
Best quality of care in organ donation

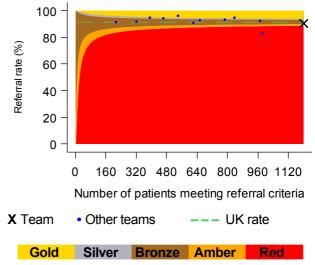
Referral of potential deceased organ donors

Goal: Every patient who meets the referral criteria should be identified and referred to NHS Blood and Transplant's Organ Donation Service

Aim: There should be no purple on the chart







1086 potential organ donors were referred to the team during 2017/18. There were 113 occasions where potential organ donors were not referred.

When compared with UK performance, the performance within the Trust/Health Boards in the team was average (bronze) for referral of potential organ donors to NHS Blood and Transplant.

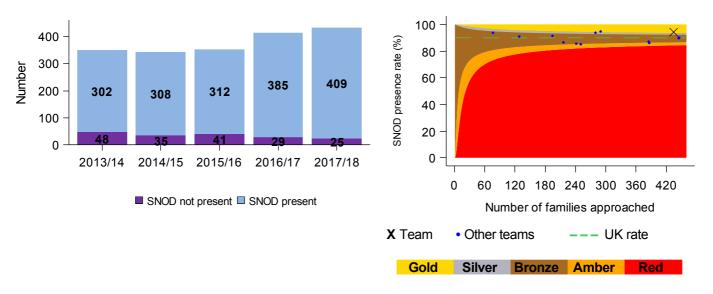


Presence of Specialist Nurse for Organ Donation

Goal: A Specialist Nurse for Organ Donation (SNOD) should be present during every organ donation discussion with families

Aim: There should be no purple on the chart

Aim: The team (marked with a cross) should fall within Bronze, Silver, or Gold



A SNOD was present for 409 organ donation discussions with families during 2017/18. There were 25 occasions where a SNOD was not present.

When compared with UK performance, the performance within the Trust/Health Boards in the team was exceptional (gold) for SNOD presence when approaching families to discuss organ donation.



Further information

Further information on potential donors after brain death (DBD) and potential donors after circulatory death (DCD) within the region are shown below, including a UK comparison.

	DBD North			DCD North			Deceased donors		
		/est	UK		/est	UK		Vest	UK
Patients meeting organ donation referral criteria ¹		285	1954		960	6281		1199	797
Referred to Organ Donation Service		278	1929		848	5615		1086	730
Referral rate %	В	98%	99%	В	88%	89%	В	91%	92%
leurological death tested		238	1676						
Festing rate %	В	84%	86%						
Eligible donors ²		224	1582		656	4456		880	603
amily approached		212	1471		222	1858		434	332
amily approached and SNOD present		207	1394		202	1591		409	298
% of approaches where SNOD present	S	98%	95%	S	91%	86%	G	94%	909
Consent ascertained		170	1066		136	1115		306	218
Consent rate %	s	80%	72%	В	61%	60%	S	71%	669
ctual donors (PDA data)		149	955		75	613		224	156
6 of consented donors that became actual donors		88%	90%		55%	55%		73%	729
DBD - A patient with suspected neurological death DCD - A patient in whom imminent death is anticipate withdraw treatment has been made and death is anticipated DBD - Death confirmed by neurological tests and no	ipated	l within 4	4 hours					al decisio	n to

Gold Silver Bronze Amber Red

For further information, including definitions, see the latest Potential Donor Audit report at www.odt.nhs.uk/statistics-and-reports/potential-donor-audit/