

# **Eastern Organ Donation Services Team**

## Taking Organ Transplantation to 2020

In 2017/18, from 273 consented donors the Eastern Organ Donation Services Team facilitated 186 actual solid organ donors resulting in 469 patients receiving a life-saving or life-changing transplant.

In addition to the 186 proceeding donors there were 87 additional consented donors that did not proceed.

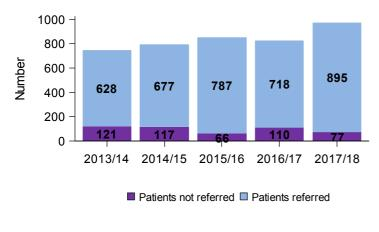
#### Best quality of care in organ donation

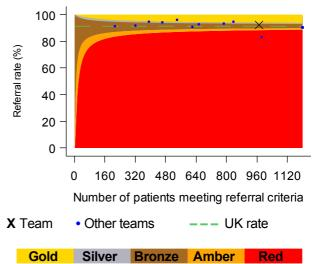
#### Referral of potential deceased organ donors

Goal: Every patient who meets the referral criteria should be identified and referred to NHS Blood and Transplant's Organ Donation Service

Aim: There should be no purple on the chart







895 potential organ donors were referred to the team during 2017/18. There were 77 occasions where potential organ donors were not referred.

When compared with UK performance, the performance within the Trusts in the team was average (bronze) for referral of potential organ donors to NHS Blood and Transplant.

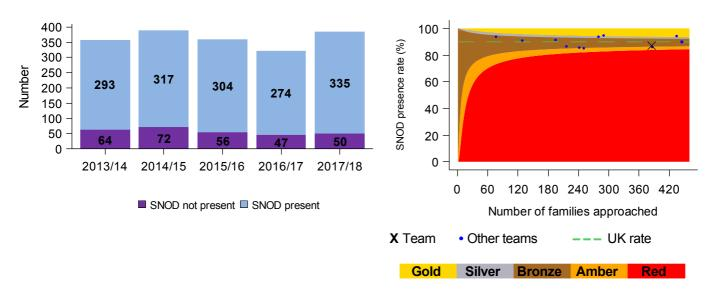


#### **Presence of Specialist Nurse for Organ Donation**

Goal: A Specialist Nurse for Organ Donation (SNOD) should be present during every organ donation discussion with families

Aim: There should be no purple on the chart

Aim: The team (marked with a cross) should fall within Bronze, Silver, or Gold



A SNOD was present for 335 organ donation discussions with families during 2017/18. There were 50 occasions where a SNOD was not present.

When compared with UK performance, the performance within the Trusts in the team was average (bronze) for SNOD presence when approaching families to discuss organ donation.



### **Further information**

Further information on potential donors after brain death (DBD) and potential donors after circulatory death (DCD) within the region are shown below, including a UK comparison.

	DBD			DCD			Deceased donors		
	Eastern	UK	Ea	stern	UK	Ea	stern	UK	
Patients meeting organ donation referral criteria <sup>1</sup>	182	1954		814	6281		972	7978	
Referred to Organ Donation Service	181	1929		737	5615		895	7302	
Referral rate %	<b>B</b> 99%	99%	В	91%	89%	В	92%	92%	
leurological death tested	158	1676							
Festing rate %	<b>B</b> 87%	86%							
Eligible donors²	152	1582		594	4456		746	6038	
amily approached	148	1471		237	1858		385	3329	
amily approached and SNOD present	135	1394		200	1591		335	2985	
6 of approaches where SNOD present	<b>B</b> 91%	95%	В	84%	86%	В	87%	90%	
Consent ascertained	113	1066		154	1115		267	2181	
Consent rate %	<b>B</b> 76%	72%	В	65%	60%	В	69%	66%	
Actual donors (PDA data)	103	955		86	613		189	1568	
% of consented donors that became actual donors	91%	90%		56%	55%		71%	72%	
DBD - A patient with suspected neurological death DCD - A patient in whom imminent death is anticipated withdraw treatment has been made and death is anticipated DBD - Death confirmed by neurological tests and no all DCD - Imminent death anticipated and treatment withdraw	ated within 4	hours aindication	ns to s	solid orga	an donatio	on			

Gold Silver Bronze Amber Red

For further information, including definitions, see the latest Potential Donor Audit report at www.odt.nhs.uk/statistics-and-reports/potential-donor-audit/